

# LAXC LED Series

Combination unit with light bar



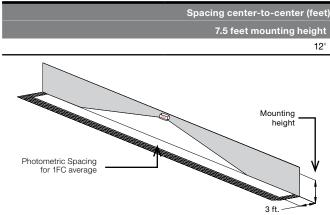
#### Construction

- Off-white UV stabilized thermoplastic enclosure
- 6 inch EXIT lettering legend, available in red or green
- Universal single or double face
- Field selectable chevrons
- Light bar consumes 4.5 watts
- Adjustable lens for optimal light output
- 5VA Flame retardant thermoplastic
- Remote capacity for (1) ELF612D/LED or (2) ELF612/LED

#### Mounting

- Surface and wall mount
- Canopy included for end or ceiling mount application
- Universal J-box mounting

#### Photometric performance



#### Electronics

- 120/27760 Hz
- 4.8V long life nickel cadmium battery

#### Approvals

- UL 924 listed
- Damp location 32°F to 122°F (0°C to 50°C)

#### Warranty

Three-year full warranty Detailed warranty terms located on page 197 of the catalog or online at: www.lightalarms.com



#### Accessories (Order as a separate item)

Product code	Description
Wire guard (wall mount)	WG1-L
Wire guard (ceiling or end mount)	WG5-L
Pendant white	PW*

\*Specify length of pendant (12", 24", 36" etc.)

#### Power consumption chart

Model	AC Specs	DC Specs
LAXC-RLP	120/277VAC, 7.5W	4.8V nickel-cadmium battery (min. 90 minutes)
LAXC-GLP	120/277VAC, 7.5W	4.8V nickel-cadmium battery (min. 90 minutes))

#### **Ordering format**

# Series

**LAXC**= Combination unit with light bar

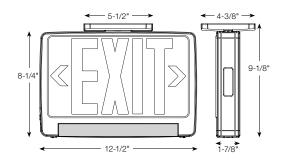
Legend color -RLP= RED with light bar

-GLP= GREEN with light bar

Example: LAXC-RLP



Dimensions (Dimensions are approximate and subject to change):



(Կ

# **ELF612D/LED Series**

Thermoplastic square

LED outdoor

remote heads

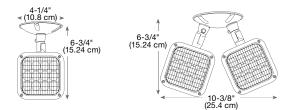
# Housing

- ELF612D/LED remote series is multi-volt 3.6, 6 or 12V, 3W total
- Thermoplastic housing and aluminum canopy with fully adjustable LED heads
- Suitable for outdoor application
- Suitable for wet location applications
- Wall or ceiling mount
- Available only in gray or black, single or double head configuration

# Approvals

- UL924 Listed
- Warranty (subject to proper installation and maintenance) Three-year full warranty

**Dimensions** (Dimensions are approximate and subject to change):



# Ordering format - ELF612D/LED Series

Series	Options	Color
ELF612= Single ELF612D= Double	/LED= Thermoplastic square LED head	<b>Blank=</b> Gray <b>BK=</b> Black

# Example: ELF612D/LED

EXIT SIGNS

43