

# Square Head LED LCAC-2SQLED Series

LED Exit and heads thermoplastic combination unit



## Construction

- Frame, faceplate, backplate and canopy are made of thermoplastic
- 6 inch exit lettering legend, available in red or green

## Mounting

- Surface mount
- Universal model includes (2) faceplates, (1) backplate and (1) canopy
- Canopy included for ceiling mount applications / end mount
- Backplate features universal knockouts for a standard
- 4 inch junction box used in wall mount applications

# Finishes

Finished in mist-white

## Chevrons

Faceplate includes two field-selectable, snap-in/out chevron indicators

## Exit legend LEDs

Red or green long-life Light Emitting Diodes (LED) illumination

## **Remote Capacity/combination units**

LCAC-2SQLEDR and LCAC-2SQLEDRID feature a 3.6V Ni-Cd battery with two 1W LED heads attached as well as 3W of remote capacity for ELF612D/LED or LCARDSQLED

## Power consumption chart

## Accessories (Order as a separate item)

Description	Product code
Wire Guard (heads in any position) wall mount	WG10-L
Replacement battery LCAC	022434-L
Replacement battery LCAC-2SQLEDR & LCAC-2SQLEDRID	022435-L

## Square Heads LED Family









Quick™ QLX & QLXN Exit series PG. 40-41

& QLXN LCAB Battery unit PG. 84-85

LCARD Remote head PG, 134

ELF612D Remote head PG. 135

# Lamp head source

- 3.6V-1W LED head
- Lamp heads are fully adjustable to top or side with no tools required
- Total 200 lumens, LED CCT 6000K

## **Self-Diagnostics**

Combination models available with or without Improved Diagnostics

## Approvals

- Listed to UL 924 Standards
- UL listed for Damp location 50°F to 104°F (10°C to 40°C)
- Meets NFPA101 (Life Safety Code), NFPA 70 NEC

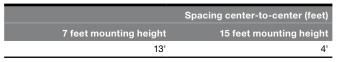
## Warranty (subject to proper installation and maintenance)

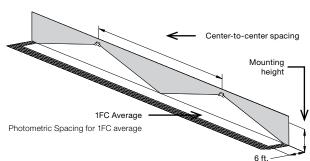
Three-year full warranty

Detailed warranty terms located on page 197 or online at: www.lightalarms.com



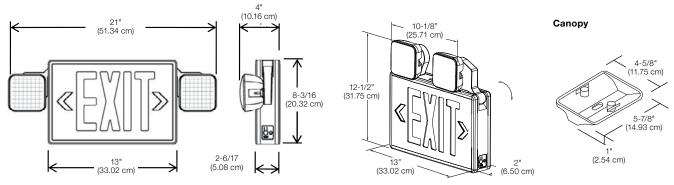
## Photometric performance





### Dimensions (Dimensions are approximate and subject to change):

LCAC-SQLED Combination Series Combination Unit Includes (2) heads only, dimension shown for top mount or side mount applications



## **Ordering format**

Series	Legend color	Head style/ lamp	Options
LCAC	<b>R</b> = Red	2SQLED= 2 Square 1W each LED heads	Blank= No option
	<b>G</b> = Green		R= Remote capacity <sup>1</sup>
Example: LCACR2SQLEDRID			<b>RID</b> = Remote capacity and Improved Diagnostics <sup>1</sup>

<sup>1</sup>To be used with the LCARDSQLED or ELF612/LED remote only.

# **LCARDSQLED** Series

Thermoplastic square

# LED indoor

remote heads

## Housing

- Thermoplastic dual head remote
- Wall or ceiling mount

### Lamp information

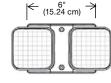
- LED 3.6V. 2W total
- 6000K LED color temperature

## Approvals

- Damp location listed
- UL924 Listed

Warranty (subject to proper installation and maintenance) Three-year full warranty

### Dimensions



## Ordering format - LCARDSQLED Series

Series	Head style / Lamp type	Op
LCAR	<b>D</b> = Double	SC

```
otions
QLED = Thermoplastic square
       LED head
```

## Example: LCARDSQLED



# **ELF612D/LED Series**

Thermoplastic square

LED outdoor

## remote heads

## Housing

- ELF612D/LED remote series is multi-volt 3.6, 6 or 12V, 3W total
- Thermoplastic housing and aluminum canopy with fully adjustable LED heads

- configuration

### Approvals

Series

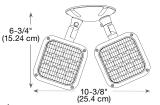
ELF612= Single

Warranty (subject to proper installation and maintenance) Three-year full warranty



Options

/LED= Thermoplastic



Color

Blank= Gray

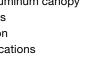
-Bk= Black

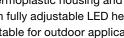
45

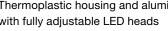
Lightalarms

ELF612D = Double square LED head Example: ELF612D/LED

(UL







- Suitable for outdoor application
- · Suitable for wet location applications
- · Wall or ceiling mount
- Available only in gray or black, single or double head

UL924 Listed

**Dimensions**